

Facts & Figures

Research Reports and Papers Patents Software Personnel Locations

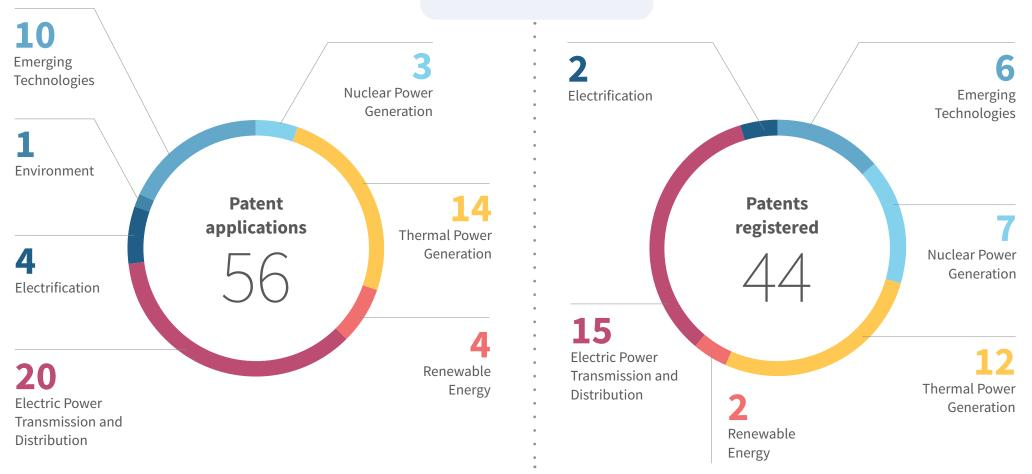


Research Reports and Papers



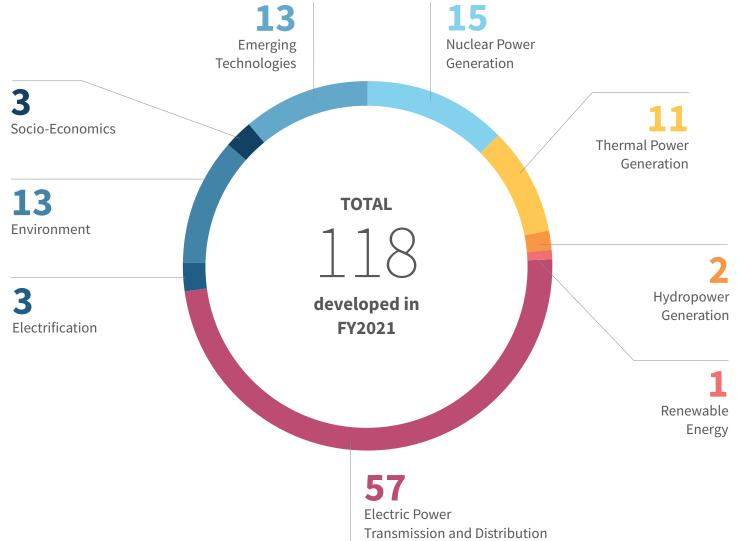
FACTS & FIGURES Patents

TOTAL: 737 HOLDINGS IN FY2021



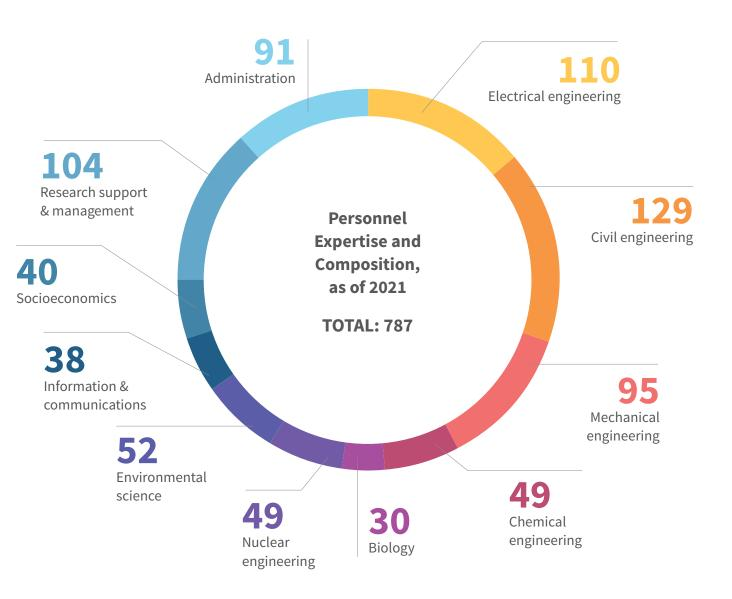
FACTS & FIGURES

Software



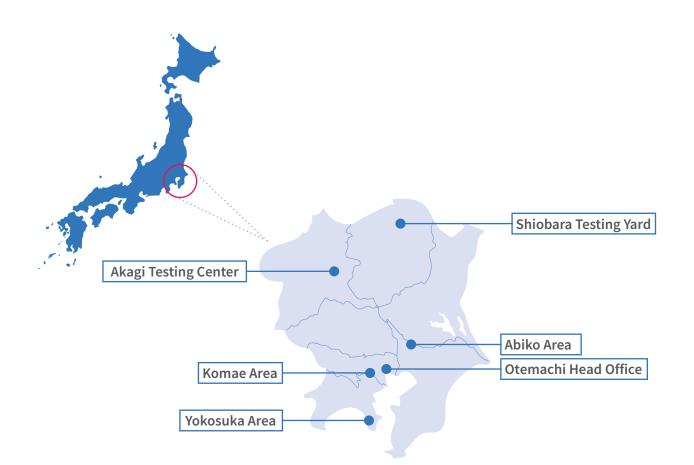
FACTS & FIGURES Personnel

Our research fields are stretching out widely, the published papers have been recognized and awarded in many conferences and associations.



FACTS & FIGURES

CRIEPI facilities are located in Tokyo and four surrounding prefectures in the Kanto region. These facilities consist of four research and business centers and two testing centers.



Otemachi Area

Internal Audit Office, Head Office, Nuclear Risk Research Center (NRRC), Socio-Economic Research Center (SERC) 1-6-1 Otemachi, Chiyoda-ku, Tokyo 100-8126 TEL: +81-3-3201-6601

Yokosuka Area

Energy Transformation Research Laboratory (EXRL), Grid Innovation Research Laboratory (GdRL), Yokosuka Operation & Service Center 2-6-1 Nagasaka, Yokosuka-shi, Kanagawa 240-0196 TEL: +81-46-856-2121

Abiko Area

Sustainable System Research Laboratory (SSRL), Abiko Operation & Service Center 1646 Abiko, Abiko-shi, Chiba 270-1194 TEL: +81-4-7182-1181

Komae Area

Komae Operation & Service Center 2-11-1 Iwadokita, Komae-shi, Tokyo 201-8511 TEL: +81-3-3480-2111

Akagi Testing Center

2567 Naegashima-machi, Maebashi-shi Gunma 371-0241 TEL: +81-27-283-2721

Shiobara Testing Yard

1033 Sekiya, Nasushiobara-shi Tochigi 329-2801 TEL: +81-287-35-2048